Model **260MRT SCISSOR LIFTS**



MORE ECONOMIC

• Get higher productivity and efficiency plus lower costs and emissions with Advanced Design Electronics.

MORE PRODUCTIVE

• Grippy four-wheel-drive for superior, go-anywhere terrainability on almost any job site.

MORE ACCESS

• More room for people and materials thanks to spacious deck with standard extension.

SMART DESIGN

• Get into more places with compact dimensions and precise control system.

Standard Features

- 1.65 m x 2.59 m steel platform (deck extension retracted)
- 1.22 m manual front deck extension
- · Fold down handrails
- Self-closing gate
- · Lanyard attach points
- Proportional drive control with thumb
- Proportional lift/lower speed control
- Joystick enable for lift and drive
- Moveable and removable platform console box
- Load sensing system
- Programmable "Personality" settings
- On-board self-diagnostic testing
- system 1

- · Hydrostatic drive with anti stall function
- Two speed drive selection
- · Four wheel drive
- 3 degree tilt alarm and indicator light
- Steel scissor guards
- Lifting/tie down lugs
- · Hour meter
- · Ground control selector switch with
- Lubrication free scissor arm bushings
- Scissor maintenance prop
- Horn
- AC power cable to platform



¹ Low oil pressure and high coolant temperature alarms with shut-down enabled/disabled by analyser

Standard Specifications

Power Source

• Diesel Engine Kubota D1005 • Fuel Tank Capacity

Hydraulic System

· Hydraulic System

Tyres

• Tyres

68 L

17.5 kW

27 L

26 x 12 Foam Filled Loader Lug Tread



- Descent alarm
- · All motion alarm
- 13 mm air line to platform
- · Platform work lights 2
- · Flashing amber beacon
- · Euro Plug & Socket
- Cylinder bellows
- Leveling Jacks
- Synthetic Biodegradable Hydraulic Oil
- Special paint colour
- Foam Filled Non Mark 26 x 12 lug tread tyres





Performance

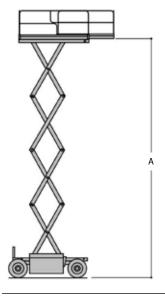
Working Height	9.92 m
A. Platform Height — Elevated	7.92 m
B. Platform Height — Lowered	1.26 m
C. Platform Railing Height	1.10 m
D. Stowed Height (Rails Folded)	1.47 m
E. Platform Size	1.65 m x 2.59 m
F. Deck Extension	1.22 m
G. Overall Width	1.75 m
H. Overall Length 1	2.67 m
I. Wheelbase	1.98 m
J. Ground Clearance	0.20 m
Platform Capacity	570 kg
Capacity on Deck Extension	140 kg
Lift/Lower Time	37/24 sec.
Maximum Drive Height	7.92 m
Machine weight ²	3,390 kg
 Maximum Ground Bearing Pressure 	8.30 kg/cm ²
• Drive Speed — Lowered	5.6 km/h
• Drive Speed — Elevated	0.8 km/h
Gradeability	35%
Turning Radius — Inside	2.13 m
Turning Radius — Outside	4.39 m
Brakes	Spring Applied H

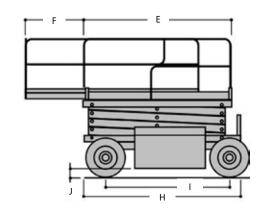


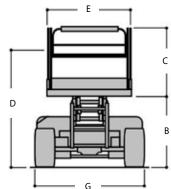
Spring Applied Hydraulic

Reach Diagram

Dimensions







IMPORTANT

JLG is continually researching and developing products and reserves the right to make modifications without prior notice. All data in this document is indicative. Certain options or country standards will increase weight. Specifications may change to meet country standards or with the addition of optional equipment.



Polaris Avenue 63 2132 JH Hoofddorp The Netherlands Phone: +31 (0)23 565 5665

www.jlg.com

An Oshkosh Corporation Company

 $^{^1}$ Dimensions with optional levelling jacks are; Length 3.37 m, Width 1.79 m, Weight +360 kg.

 $^{^2 \ {\}sf Certain\, options\, or\, country\, standards\, may\, increase\, weight\, and/or\, dimensions.}$