





MORE ECONOMIC

• Electric power for zero emissions and near-silent running indoors.

MORE PRODUCTIVE

• Stay up and running longer with onboard charging.

MORE ACCESS

• Get great access to hard-to-reach places with near-vertical jib positioning and 180-degree side-to-side movement.

SMART DESIGN

• Enjoy industry leading upcycles so you can work longer with higher productivity.

Standard Features

- 0.76 m x 1.83 m low mount platform
- Side entry with drop bar mid rail
- Multiple function operation
- Full proportional drive joystick control with integral thumb steer switch
- · Full proportional main boom and swing joystick control
- Multiple speed control for lower boom, telescope, jib and platform rotate
- · Selectable creep speed on drive / lift and swing functions
- 1.22 m articulating jib
- JibPLUS® with 4 way axis 1.24m Jib
- 180 degree powered platform rotator
- Platform console machine status light
- panel¹ Load sensing system
- AC power cable to platform
- Two Wheel Direct Electric Drive
- Automatic traction control
- Programmable "Personality" settings

- Enclosed battery / electrical
- 23 amp automatic battery charger
- · Automatic rear wheel brakes
- Sculptured ABS hoods
- 3 degree tilt alarm and indicator light
- · Ground control selector switch with
- Hour meter
- Horn
- Platform tool tray
- Manual descent system
- 2.42 m frame

¹ Provides indicator lights at platform control console for system distress, low battery, tilt light, and foot switch status.

Standard Specifications

Power Source

- Electrical System
- Batteries deep cycle
- Drive Motors

Hydraulic System

- Hydraulic Pump Motor
- Generator Set Fully Automatic
- Tyres • Tyres (foam filled/non-marking)

Generator Set

Perm. Magnet Kubota OC60 Air-cooled 5 kW

Kubota OC60 Air-cooled 5 kW

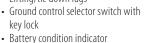
- **Accessories & Options**
- 0.76 m x 1.22 m slide bar side entry platform
- 0.76 m x 1.22 m Self closing inward swing gate
- 13 mm air line to platform
- All wheel assist
- All motion alarm
- Alarm package ²
- Platform worklights
- Head and tail lights
- Light package ³
- · Amber strobe light

² Includes all-motion alarm and amber strobe light ³ Includes head & tail lights atnd platform work lights.

- Euro Plug & Socket
- Acrylic console shield • Soft Touch 0.76 m x 1.83 m Platform Proximity System
- Skyguard beacon (ILOS)
- Tow Package
- Hostile environment kit
- Synthetic Biodegradable Hydraulic Oil
- Special paint colour
- 370 A/hr AGM batteries
- Container transport wheels

- On-board self-diagnostic testing
 - compartment

 - Oscillating front axle
 - Liftina/tie down luas



- JLG Skyguard active system

48V DC 8 x 6V 415 A/hr **Dual Electric Traction**

36/1411-22.5



Model M600JP TELESCOPIC BOOM LIFTS

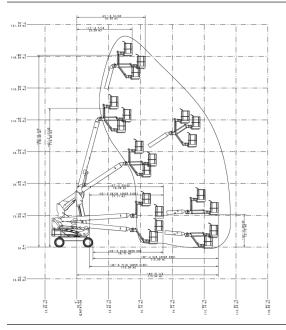
Performance

 Working Height Working Outreach Swing (non-continuous) Platform Capacity – Unrestricted Platform Rotator (Hydraulic) Jib – Overall Length Jib – Range of articulation A. Platform Size B. Overall Width C. Tailswing (working condition) D. Stowed Height E. Stowed Length F. Wheelbase G. Ground Clearance Maximum Ground Bearing Pressure Machine weight 1 Drive Speed Gradeability Axle Oscillation 	20.39 m 14.19 m 400° 230 kg 180° 1.24 m 145° Vertical (+89°/ -56°) 0.76 m x 1.83 m 2.42 m 1.23 m 2.54 m 10.15 m 2.74 m 0.30 m 3.9 kg/cm ² 8,015 kg 4.8 km/h 30% 0.20 m 1.22 m
 Turning Radius – Outside 	4.64 m

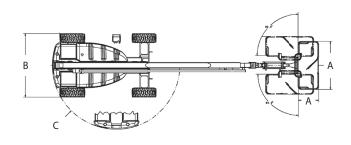


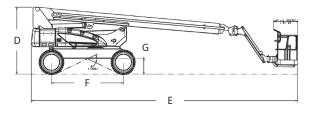
¹ Certain options or country standards may increase weight and/or dimensions.

Reach Diagram



Dimensions





IMPORTANT

JLG is continually researching and developing products and reserves the right to make modifications without prior notice. All data in this document is indicative. Certain options or country standards will increase weight. Specifications may change to meet country standards or with the addition of optional equipment.



JLG EMEA BV

Polaris Avenue 63 2132 JH Hoofddorp The Netherlands Tel: +31 (0)23 565 5665 Fax: +31 (0)23 557 3750 www.jlg.com

An Oshkosh Corporation Company